

L'ORÉAL THE POWER OF BEAUTY

Jean-Paul AGON Chairman & Chief Executive Officer

Autumn Conference – Kepler Cheuvreux September 12th, 2019

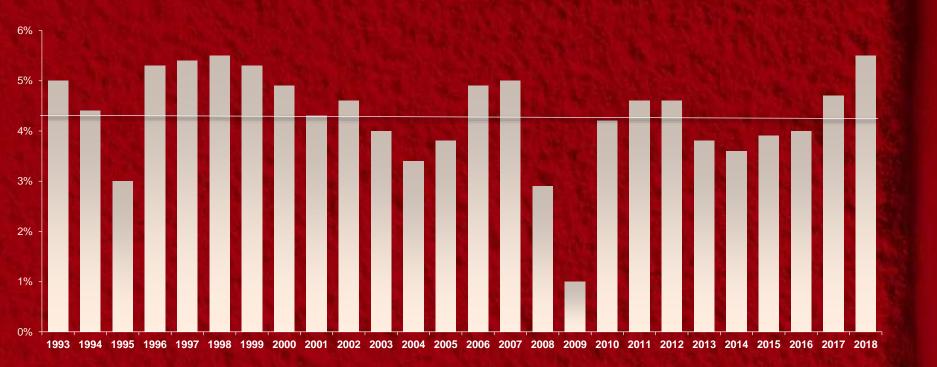
KEY INDICATORS 2018

SALES
26.9 BILLION €#1 BEAUTY PLAYER
WORLDWIDEOPERATING MARGIN
18.3%NET PROFIT¹
4 BILLION €NET CASH FLOW²
3.9 BILLION €EARNINGS PER SHARE³
7.08 €

MARKET CAPITALIZATION⁴ 141 BILLION €

¹Net profit, excluding non-recurring items after non-controlling interests. ²Net cash flow = Gross cash flow + changes in working capital - capital expenditure. ³Diluted earnings per share, based on net profit, excluding non-recurring items, after non-controlling interests. ⁴Based on 2 September 2019 closing price of €251.20

THE POWER OF A DYNAMIC MARKET





¹L'Oréal worldwide beauty market estimates, excluding razors, soaps and toothpastes. Half-Year 2019 provisional estimates, at constant exchange rates.





FIRST-HALF -

L'ORÉAL IS **OUTPERFORMING** THE BEAUTY MARKET

H1 2019



BEAUTY MARKET

+**7.3**%² L'ORÉAL

¹L'Oréal worldwide beauty market estimates, excluding razors, soaps and toothpastes. Half-Year 2019 provisional estimates, at constant exchange rates.



²H1-2019 like-for-like sales growth



A STRONG FIRST HALF



EARNINGS PER SHARE²

+23.2%

NET CASH FLOW



¹H1-2019 like-for-like sales growth ²Diluted earnings per share, excluding non-recurring items, attributable to owners of the company STRATEGIC CHOICE N°1

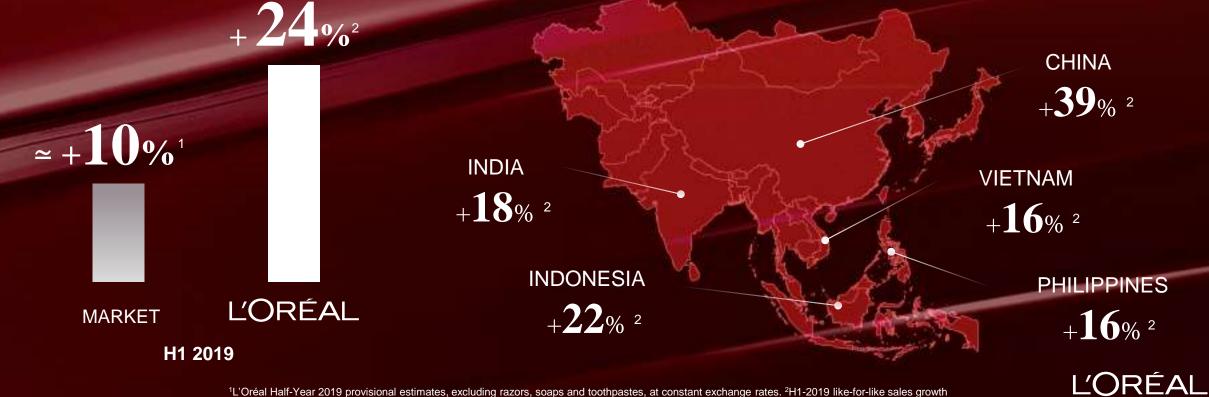
WIN ON THE 6 MOST POWERFUL GROWTH ENGINES

TO OUTPERFORM THE MARKET



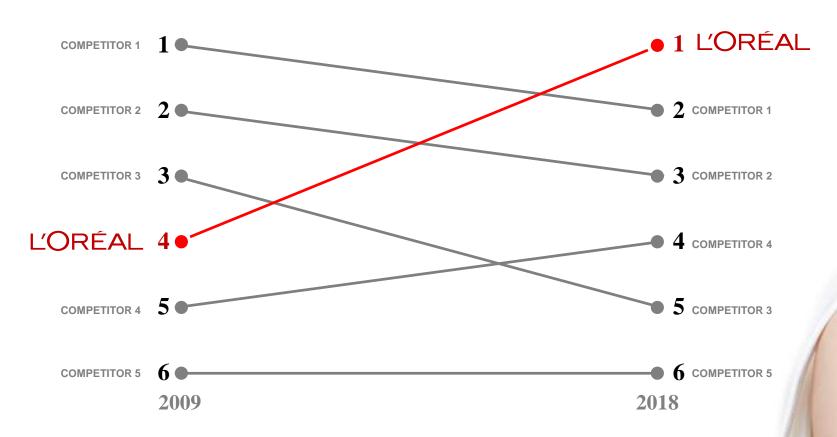
GROWTH ENGINE **1** ASIA PACIFIC

ASIA PACIFIC STRONG POTENTIAL EVERYWHERE



¹L'Oréal Half-Year 2019 provisional estimates, excluding razors, soaps and toothpastes, at constant exchange rates. ²H1-2019 like-for-like sales growth

GROWTH ENGINE **1** ASIA PACIFIC L'ORÉAL BEST PERFORMER IN ASIA



Source: Euromonitor 2018, excluding razors, soaps and toothpastes, APAC 14 Countries

L'ORÉAL



GROWTH ENGINE 1 ASIA PACIFIC

#1 ZONE

LEADER WITH STRONG POTENTIAL



ĽORÉAL

12018 L'Oréal estimates, excluding razors, soaps and toothpastes, at constant exchange rates

GROWTH ENGINE 2 L'ORÉAL LUXE

L'ORÉAL LUXE

+ 13.2%

ĽORÉAL

~ +**10%**¹

LUXURY MARKET

H1 2019

ĽORÉAL

¹L'Oréal Half-Year 2019 provisional estimates, excluding razors, soaps and toothpastes, at constant exchange rates. ²H1-2019 like-for-like sales growth

GROWTH ENGINE 2 L'ORÉAL LUXE

BIG BRANDS ARE WINNING BRANDS



WESSAINT/AURENT



GIORGIO ARMANI






¹H1-2019 like-for-like sales growth





L'Oréal Half-Year 2019 provisional estimates, excluding razors, soaps and toothpastes, at constant exchange rates. 2H1-2019 like-for-like sales growth.



GROWTH ENGINE **4** TRAVEL RETAIL









LEADER **OF THE MARKET¹**

20.0%

ĽORÉAL

19.2%

COMPETITOR 1

STRONG POTENTIAL FOR ALL DIVISIONS



CONSUMER PRODUCTS

ACTIVE COSMETICS

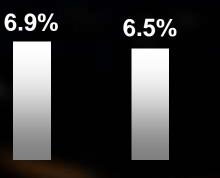


PROFESSIONAL PRODUCTS



L'ORÉAL LUXE





COMPETITOR 4

10.6%



¹Source: Generation 2018

GROWTH ENGINE 4 TRAVEL RETAIL

TRAVEL RETAIL

A BOOMING MARKET



PASSENGERS IN 20181

OF THE BEAUTY MARKET²

CAGR 2008 - 2018³



¹Source: Air4cast. ²Source: 2019 L'Oréal provisional estimates, excluding razors, soaps and toothpastes. ³Source: Generation and internal panel.



GAINING SHARE IN EVERY ZONE

+ 13.6%²

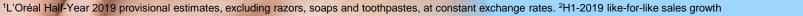
L'ORÉAL

L'ORÉAL

DERMO-COSMETICS MARKET

H1 2019

 $\simeq +7\%^{1}$





DERMO-COSMETICS



AUTHENTICITY

HEALTH

NATURALNESS

WELL-BEING





GROWTH ENGINE 6 E-COMMERCE

E-COMMERCE

A POWERFUL ACCELERATOR FOR GROWTH



GROWTH ENGINE 6 E-COMMERCE

 $+48.5\%^{2}$



13.2%² OF GROUP SALES

MARKET ĽÓRÉAL H1 2019

¹L'Oréal Half-Year 2019 provisional estimates, excluding razors, soaps and toothpastes, at constant exchange rates. ²H1-2019 like-for-like sales growth. Sales achieved by our brands' own websites + estimated sales achieved by our brands corresponding to sales through our retailers' websites (non-audited data).



ADDIVIDUATION ADDI

CREME DE PENTEAR

PART ACTIVE RATIONAL

PURE ACTIVE CARVÃO MASCARA PEEL OFF ANTIPONTOS NEGROS

MUCKING ADDA DR ANDA

SHAMPOO APAZIGUANTE



IT IS JUST THE BEGINNING OF THE STORY

LIKE-FOR-LIKE GROWTH OF E-COMMERCE SALES AND % OF GROUP SALES¹

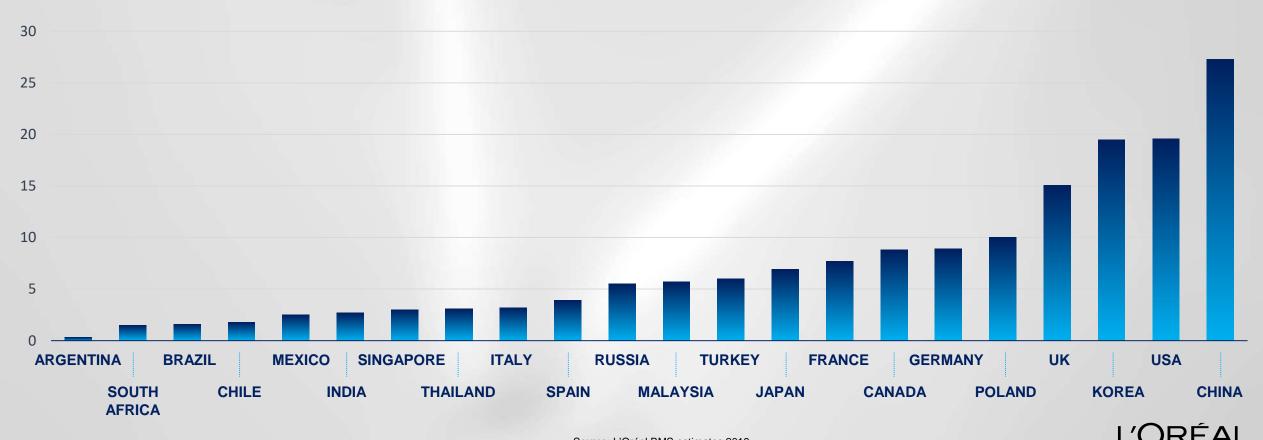


¹Sales achieved by our brands' own websites + estimated sales achieved by our brands corresponding to sales through our retailers' websites (non-audited data).



POTENTIAL FOR INCREASED PENETRATION

WEIGHT OF E-COMMERCE IN THE BEAUTY MARKET (in %)



GROWTH ENGINE 6 E-COMMERCE

EXTENDING OUR REACH FAR BEYOND TRADITIONAL DISTRIBUTION



STRATEGIC CHOICE N°2

DRIVE 6 **POWERFUL PILLARS** TO MAXIMIZE GROWTH AND SUSTAIN LONG-TERM LEADERSHIP



PILLAR (1) RESEARCH & INNOVATION

THE POWER OF INNOVATION





A CONTINUOUS STRATEGIC FOCUS ON RESEARCH & INNOVATION



ABSOLUTE FAITH IN SUPERIOR QUALITY



PILLAR (1) RESEARCH & INNOVATION

THE POWER OF INNOVATIONS



PILLAR 2 BIG BRANDS

L'ORÉAL

OREA

L'OREAL

THE POWER OF BIG BRANDS





BIG BRANDS ARE WINNING BRANDS









WesSaint Aurent

MAYBELLINE









¹H1 2019 like-for-like sales growth



PILLAR 3 DIGITAL

THE POWER OF DIGITAL





AU COEUR DE GARNIER

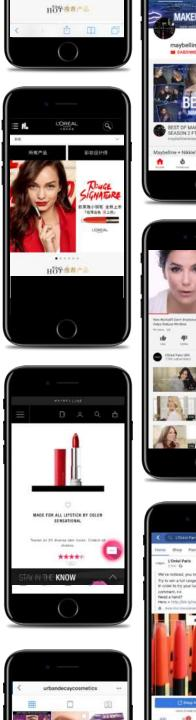
ĽORE











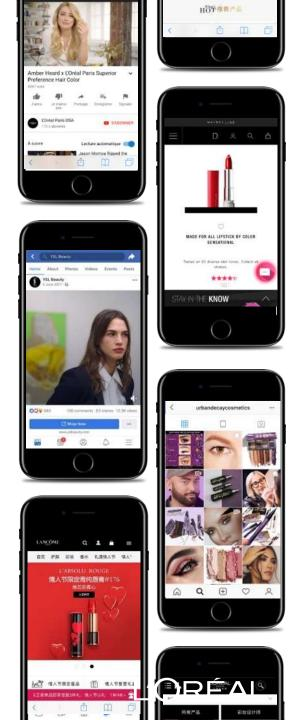
LOREAL

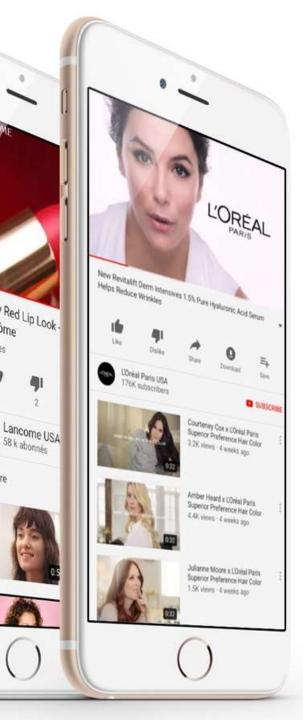
PILLAR 3 DIGITAL

DIGITAL ENHANCES OUR ROI ON MEDIA



3/4 ON PRECISION ADVERTISING



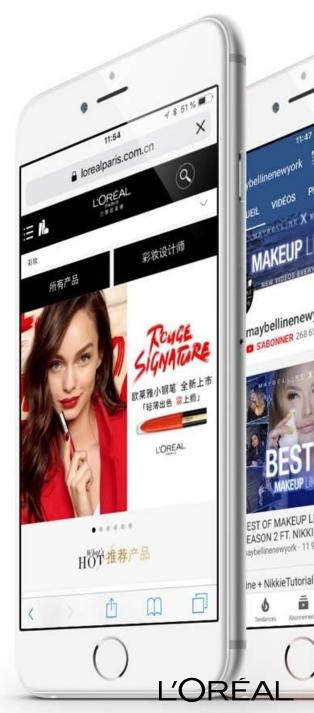




DIGITAL LEADS TO MORE RELEVANT CONTENT









DIGITAL ENHANCES CONSUMER ENGAGEMENT

350 Million

RATINGS & REVIEWS

1.3 Billion CONSUMER DATA POINTS¹



¹Mass personalization of marketing and consumer interactions ²Gartner L2 Digital IQ Index beauty ranking 2018



DIGITAL IS CONNECTING US WITH MORE PEOPLE

L'ORÉAL VIEWS You Tube 1/3 OF THE GLOBAL BEAUTY VIEWS









DIGITAL IS CREATING AMAZING NEW SERVICES AND EXPERIENCES

MODIFACE

20 brands







ĽORÉAL -

LEADER OF THE NEW 》B国体型TY T国OH WORLD

ĽORÉAL

PILLAR (4) CULTURE & ORGANIZATION

THE POWER OF OUR CULTURE AND ORGANIZATION



PILLAR (4) CULTURE & ORGANIZATION





A LEADER WITH THE SPIRIT OF A CHALLENGER

A LARGE COMPANY WITH THE SPIRIT OF A START-UP



PILLAR 4 CULTURE & ORGANIZATION

ĽORÉAL

UNIQUE APPROACH

LONG-TERM VISION

SHORT-TERM PRAGMATISM

UNIQUE ORGANIZATION

STRATEGICALLY CONCENTRATED

OPERATIONALLY DECENTRALIZED



PILLAR (4) CULTURE & ORGANIZATION

VICTORIES ARE WON ON THE THE BATTLEFIELD

EMPOWERED LOCAL TEAMS

CONSUMER RELEVANCE

RESOURCES DEPLOYMENT

AGILITY & EXCELLENCE ON THE FIELD





THE POWER OF OUR UNIVERSAL FOOTPRINT





ABSOLUTE COVERAGE OF THE MARKET

SKINCARE

FRAGRANCES

MAKEUP


HAIR COLOR

HAIRCARE

MAXIMUM FLEXIBILITY TO SEIZE GROWTH

ĽORÉAL

7 DISTRIBUTION CHANNELS



PILLAR (6) SUSTAINABILITY LEADERSHIP

THE POWER OF OUR SUSTAINABILITY LEADERSHIP





OUTSTANDING EXTRA-FINANCIAL PERFORMANCE

INNOVATING SUSTAINABLY



79% OF NEW PRODUCTS¹

HAVE AN IMPROVED ENVIRONMENTAL OR SOCIAL PROFILE





-77%² REDUCTION IN CO₂ +38% PRODUCTION INCREASE

WE DECOUPLE OUR ENVIRONMENTAL IMPACT FROM OUR GROWTH **DEVELOPING SUSTAINABLY**



63,584 PEOPLE FROM UNDERPRIVILEGED COMMUNITIES WERE PROVIDED WITH ACCESS TO WORK

¹New or renovated products ²Emissions from plants and distribution centres since 2005



OUR PERFORMANCE IS RECOGNIZED





NEW COMMITMENTS



By 2030, reduce by -25% in absolute terms, all our direct and indirect greenhouse gas emissions, compared with 2016 (scope 1,2,3).

By 2025, all our industrial, administrative and research sites will be required to achieve carbon neutrality.



By 2025, 100% of the Group's plastic packaging will be refillable, reusable, recyclable or compostable.





STRATEGIC CHOICE N°3

OUR BUSINESS MODEL TO DELIVER CONSISTENT & RELIABLE GROWTH OVER THE LONG-TERM



COMMITMENT TO OUTPERFORM THE MARKET OVER THE LONG-TERM



A LEADER WITH STRONG POTENTIAL

MARKET SHARE¹ AND RANKING² BY GEOGRAPHIC ZONE 2018



¹L'Oréal estimates excluding razors, soaps and toothpastes. ²Ranking based on Euromonitor 2018 figures, excluding soaps, razors and toothpastes.

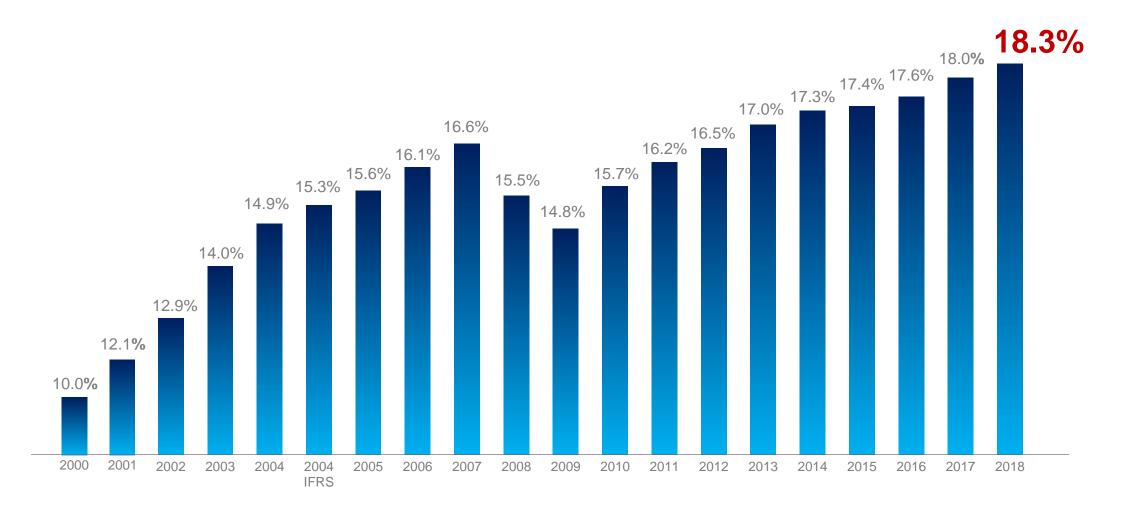
TOPLINE GROWTH THE BEST ROUTE TO VALUE CREATION

FOCUS ON TOPLINE GROWTH

OPERATIONAL DISCIPLINE




CONSISTENT GROWTH IN OPERATING MARGIN

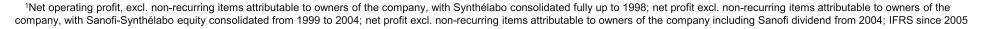


ĽORÉAL

SUSTAINED PROFIT INCREASE

NET PROFIT SINCE 1988 IN MILLION EUROS

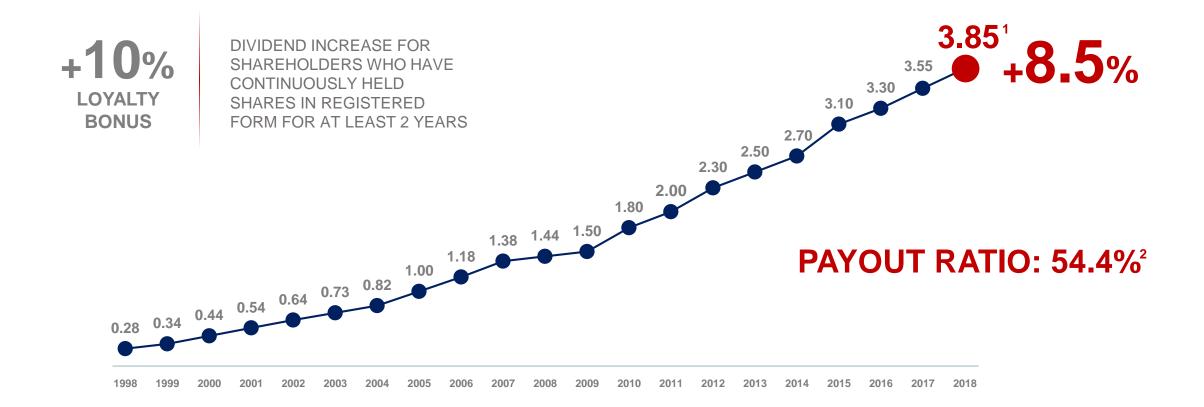




ĽORÉAL

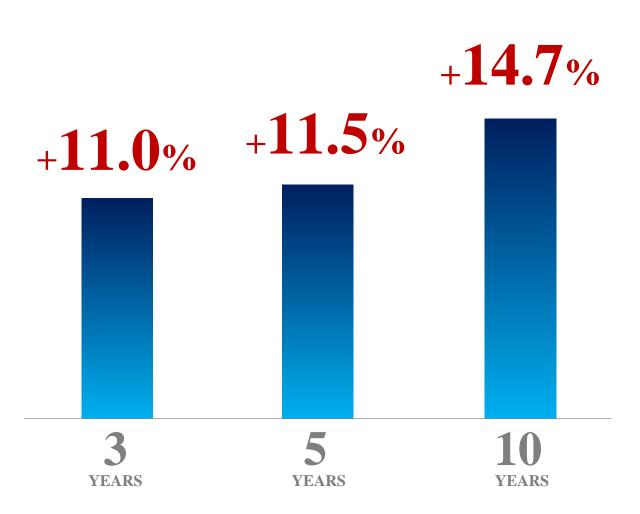
A DYNAMIC DIVIDEND POLICY

DIVIDEND PER SHARE SINCE 1998 IN EUROS



¹Approved at the Annual General Meeting on 18 April 2019. 2018 dividend paid in 2019: pay-out of the 10% loyalty bonus, for shares held in registered form since 2016. ²Based on the dividend approved at the Annual General Meeting on 18 April 2019.

DOUBLE-DIGIT TSR¹

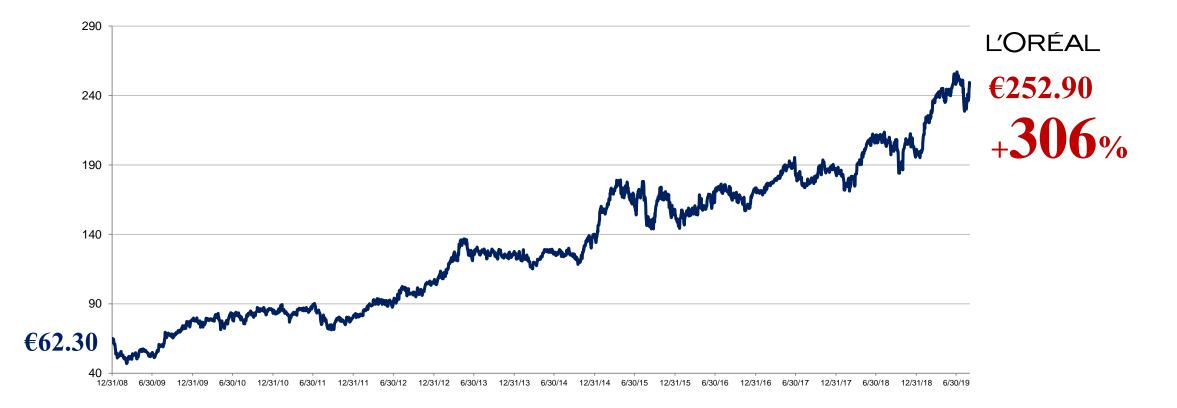




¹Takes into account the value of the share and the dividend income received. At 31 December 2018

A POWERFUL VALUE-CREATING BUSINESS MODEL

TEN YEAR EVOLUTION OF THE SHARE PRICE





More optimistic confident determined than ever



THANK YOU MERCI





----- Disclaimer -----

"This document does not constitute an offer to sell, or a solicitation of an offer to buy, L'Oréal shares. If you wish to obtain more comprehensive information about L'Oréal, please refer to the public documents registered in France with the Autorité des Marchés Financiers (which are also available in English on our Internet site: www.loreal-finance.com). This document may contain some forward-looking statements. Although the Company considers that these statements are based on reasonable hypotheses at the date of publication of this release, they are by their nature subject to risks and uncertainties which could cause actual results to differ materially from those indicated or projected in these statements."

