

ANNUAL RESULTS 9 FEBRUARY 2024

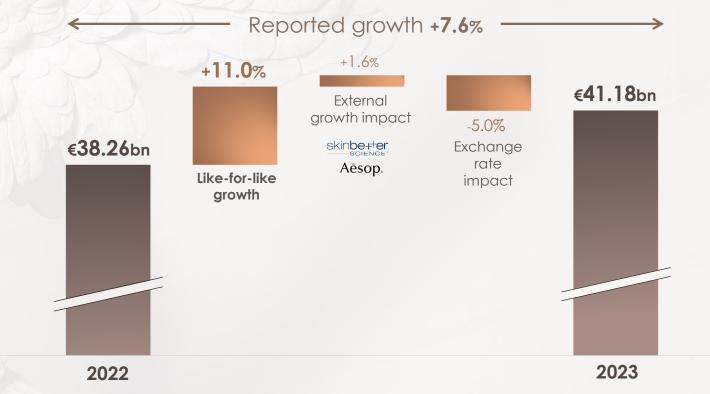


Christophe BABULE Chief Financial Officer

2023 Highlights – A record year for L'Oréal

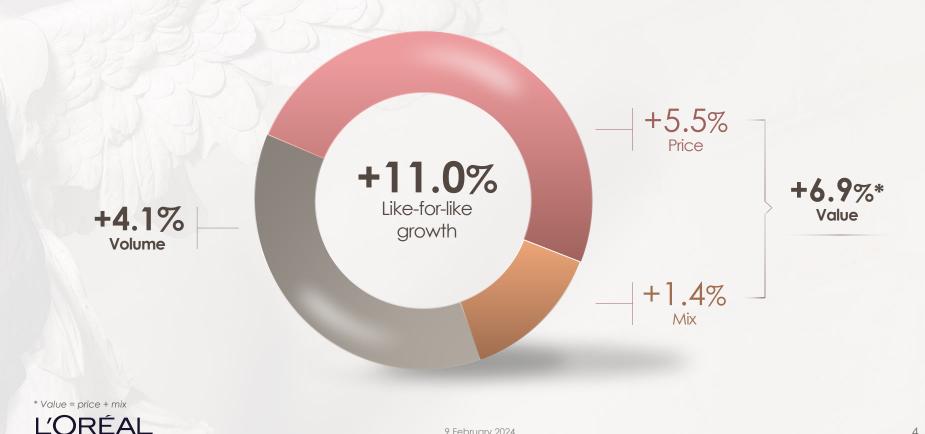


## 2023 Consolidated sales – Continued strong momentum

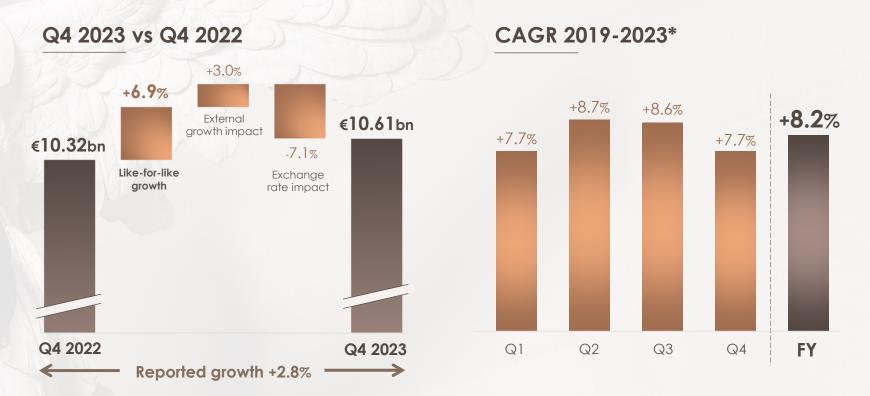


ĽORÉAL

## 2023 Growth – Driven by volume and value



4Q23 Growth – At a steady pace on a 4-year CAGR

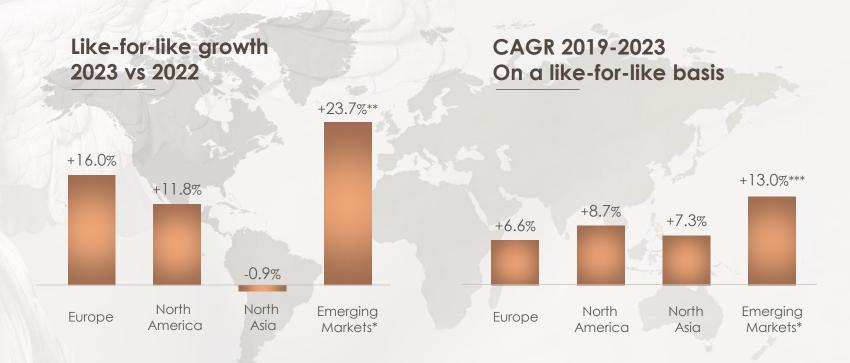


\* CAGR: Compound Annual Growth Rate, calculated on a like-for-like basis

## 2023 Sales and growth by division



## 2023 Growth by region – The power of our multi-polar model

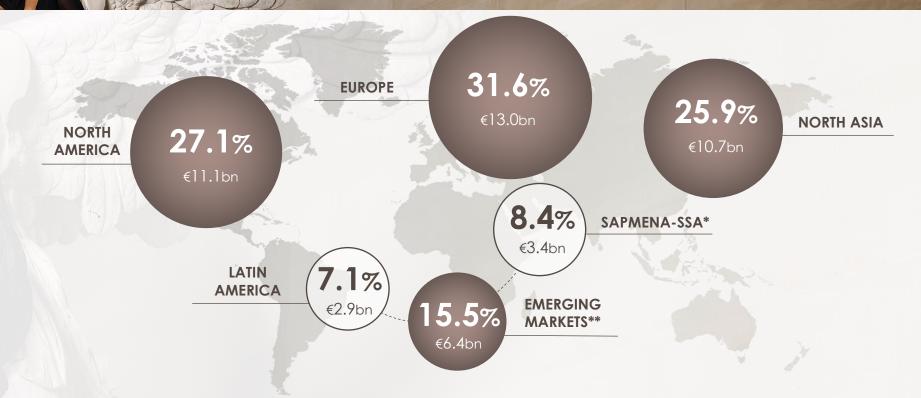


\* Emerging Markets combine the Latin America and SAPMENA-SSA regions

\*\* Composed of Latin America: +24.4% and SAPMENA-SSA: +23.2%

\*\*\* Composed of Latin America: +15.1% and SAPMENA-SSA: +11.5%

#### Sales by region (as a % of total sales, in billion euros)



\* South Asia Pacific, Middle-East, North Africa - Sub-Saharan Africa

\*\* Emerging Markets combine the Latin America and SAPMENA-SSA regions

#### 2023 Sales by category All major categories up in double-digits



## Profit and loss account – From sales to operating profit

(in million euros)	2022	% of sales	2023	% of sales	Change*
Sales	38 260.6	100.0%	41 182.5	100.0%	+7.6%
Cost of sales	-10 577.4	27.6%	-10 767.0	26.1%	
Gross profit	27 683.3	72.4%	30 415.5	73.9%	+150bp
Research and innovation expenses	-1 138.6	3.0%	-1 288.9	3.1%	+10bp
Advertising and promotion expenses	-12 059.0	31.5%	-13 356.6	32.4%	+90bp
Selling, general and administrative expenses	-7 028.8	18.4%	-7 626.7	18.5%	+10bp
Operating profit	7 456.9	19.5%	8 143.3	19.8%	+30bp

#### **Operating margin by division – Each in excess of 20%** (as a % of sales)

PAN	2022	2023	% Change
Professional Products	21.3%	21.6%	+30bp
Consumer Products	19.8%	20.5%	+70bp
L'Oréal Luxe	22.9%	22.3%	-60bp
Dermatological Beauty	25.4%	26.0%	+60bp
Total before non-allocated expenses*	21.9%	22.2%	+30bp
Non-allocated expenses	-2.4%	-2.4%	
Group	19.5%	19.8%	+30bp

\* Central group expenses, fundamental research expenses, free grant of shares expenses and miscellaneous items as a % of total sales

2019 to 2023 – The power of our virtuous P&L

> **€41**bn Sales

> +**38**% reported

+**8.2**% 4Y-CAGR\* €30.4bn Gross profit +90bp

margin expansion

+**8.7**% 4Y-CAGR\* > €13bn A&P spend

+**160**bps as a % of sales

> +**9.7**% 4Y-CAGR\*

€8.1bn Operating profit

+**120**bp margin expansion

> +**10.1**% 4Y-CAGR\*

\* CAGR 2019-2023 on a like-for-like basis L'ORÉAL

## Profit and loss account From operating profit to net profit excluding non-recurring items

(in million euros)	2022	2023	% Change
Operating profit	7 456.9	8 143.3	+9.2%
Financial revenues/expenses before dividends received	-73.0	-113.4	
Sanofi dividends	468.2	420.9	
Profit before tax and associates, excluding non-recurring items	7 852.1	8 450.8	+7.6%
Income tax excluding non-recurring items	-1 793.4	-1 957.8	
Net profit excluding non-recurring items of equity consolidated companies	+1.5	+0.2	
Non-controlling interests	-6.1	-6.6	
Net profit excluding non-recurring items after non-controlling interests	6 054.1	6 486.6	
Earnings per share (in euros)*	11.26	12.08	+7.3%
Diluted average number of shares	537 657 548	537 021 039	

\* Diluted earnings per share attributable to owners of the company, excluding non-recurring items



### Profit and loss account From net profit excluding non-recurring items to net profit





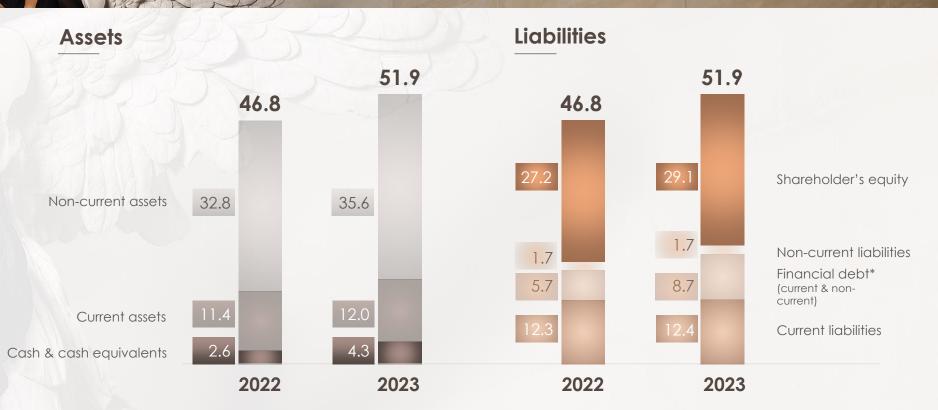
## Cash flow statement – Operating net cash flow up 24%

(in million euros)

	2022	2023	% Change
Net profit	5712.6	6 190.5	
Depreciation, amortisation and provisions	1 536.1	1 715.0	
Capital gains / losses on disposals of assets, changes in deferred taxes, other	+41.4	+94.1	
Share of profit in associates, net of dividends received	-0.5	-0.2	
Cash flow	7 289.6	7 999.5	+9.7%
Changes in working capital	-1011.3	-394.9	
Investments	-1 343.2	-1 488.7	
Operating net cash flow	4 935.1	6 115.9	+23.9%
Dividends paid	- 2 689.9	-3 425.6	
Acquisitions	-746.9	-2 497.2	
Lease debt repayment	-446.9	-430.6	
Acquisitions of treasury stock	-502.3	-503.3	
Capital increase	+103.2	+1.5	
Others	-133.7	-157.8	
Residual cash flow	+518.5	-897.2	

# Balance sheet - A robust financial position

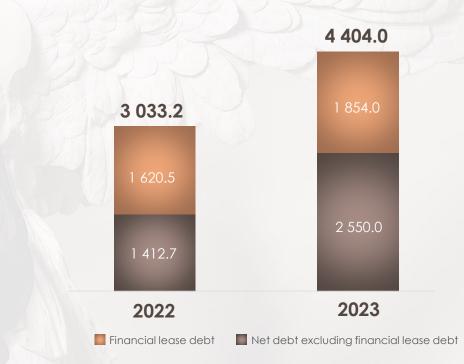
(in billion euros, as of 31 December)



\* Of which €1 854m due to financial lease debt at the end of December 2023 (IFR\$ 16) and of €1 620m at the end of December 2022

Net debt – A healthy financial situation

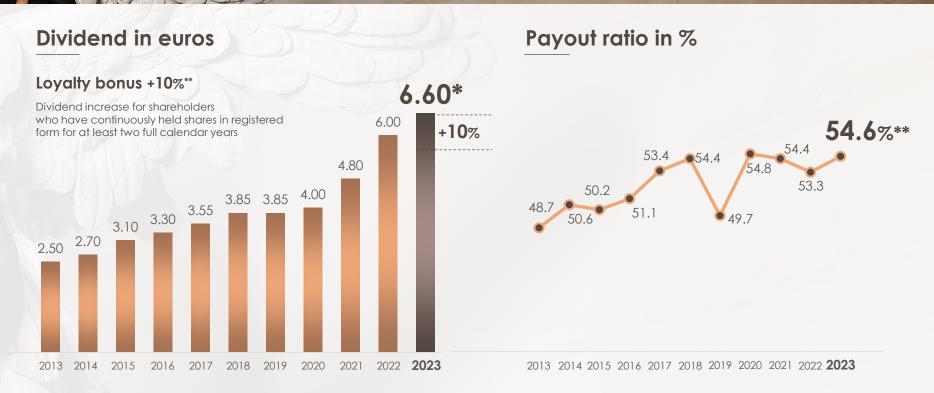
(in million euros, as of 31 December)





\* Net debt/equity attributable to owners of the company (8.8% excluding financial lease debt)

#### **Dividend and payout ratio**

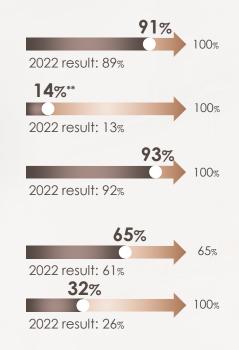


\* Proposed at the shareholders' meeting to be held on 23 April 2024

\*\* 2023 dividend paid in 2024: pay-out of the 10% loyalty bonus (preferential dividend of +10%) for shares held in registered form since 2021

## **Corporate Social & Environmental Responsibility** L'Oréal for the Future

By 2025, L'Oréal will reach 100% renewable energies for its sites<sup>\*</sup>. By 2030, 100% of the water required by our factories' utilities will be derived from water reused or recycled in a loop. By 2030, 100% of our biobased ingredients will be traceable **Biodiversity** and will come from sustainable sources, none will be linked to deforestation. By 2030, 95% of our ingredients in formula will be biobased, Resources derived from abundant minerals or from circular processes. By 2030, 100% of our plastic packaging will be either from recycled or biobased sources (we will reach 50% in 2025).



\* This concerns the operated sites of the Group, excluding security installations. The operated sites include all production sites (factories, distribution centers) as well as administrative sites and research centers. Only sites with more than 50 people are included.

\*\* 14% of the Group's factories, ie. 5 factories, were « Waterloop »: 100% of the water required by the utilities (cleaning equipment, steam production, etc.) is derived from water that is reused or recycled in a loop on the site.

Climate

Water

## Corporate Social & Environmental Responsibility Rating and awards



## Environmental



CLIMATE FORESTS WATER

For the 8<sup>th</sup> year in a row

Employer attractiveness



In the Top 10 (Business schools)

## Ethical and social



For the 14<sup>th</sup> time



REFINITIV

TOP 100 COMPANY 2023 Diversity and inclusion Index

In the Top 3

# ĽORÉAL

# - APPENDIX -

#### Avertissement / Disclaimer

« Ce document ne constitue pas une offre de vente ou la sollicitation d' une offre d' achat de titres L' Oréal. Si vous souhaitez obtenir des informations plus complètes concernant L' Oréal, nous vous invitons à vous reporter aux documents publics déposés en France auprès de l' Autorité des Marchés Financiers (également disponibles en version anglaise sur notre site Internet www.loreal-finance.com). Ce document peut contenir certaines déclarations de nature prévisionnelle. Bien que la Société estime que ces déclarations reposent sur des hypothèses raisonnables à la date de publication du présent communiqué, elles sont par nature soumises à des risques et incertitudes pouvant donner lieu à un écart entre les chiffres réels et ceux indiqués ou induits dans ces déclarations.»

"This document does not constitute an offer to sell, or a solicitation of an offer to buy, L'Oréal shares. If you wish to obtain more comprehensive information about L'Oréal, please refer to the public documents registered in France with the Autorité des Marchés Financiers (which are also available in English on our Internet site: www.loreal-finance.com). This document may contain some forward-looking statements. Although the Company considers that these statements are based on reasonable hypotheses at the date of publication of this release, they are by their nature subject to risks and uncertainties which could cause actual results to differ materially from those indicated or projected in these statements."



### Changes in exchange rates (against the euro)

	Weight in 2023 consolidated sales	Average rate 2022	Average rate 2023	% Change 2023 vs. 2022
Euro	20.0%	—	_	-
US Dollar (1 € =)	25.4%	1.051	1.081	-2.8%
Chinese Yuan	17.0%	0.141	0.130	-7.6%
Pound Sterling	4.1%	1.173	1.149	-2.0%
Canadian Dollar	2.4%	0.730	0.685	- <b>6.2</b> %
Brazilian Real	2.3%	0.184	0.185	+0.4%
Mexican Peso	2.3%	0.047	0.052	+10.3%
Australian Dollar	1.6%	0.659	0.614	-6.9%
Russian Rouble	1.5%	0.014	0.010	- <b>22.9</b> %
Indian Rupee	1.4%	0.012	0.011	-7.5%

## ĽORÉAL

#### Avertissement / Disclaimer

« Ce document ne constitue pas une offre de vente ou la sollicitation d' une offre d' achat de titres L' Oréal. Si vous souhaitez obtenir des informations plus complètes concernant L' Oréal, nous vous invitons à vous reporter aux documents publics déposés en France auprès de l' Autorité des Marchés Financiers (également disponibles en version anglaise sur notre site Internet www.loreal-finance.com). Ce document peut contenir certaines déclarations de nature prévisionnelle. Bien que la Société estime que ces déclarations reposent sur des hypothèses raisonnables à la date de publication du présent communiqué, elles sont par nature soumises à des risques et incertitudes pouvant donner lieu à un écart entre les chiffres réels et ceux indiqués ou induits dans ces déclarations.»

"This document does not constitute an offer to sell, or a solicitation of an offer to buy, L'Oréal shares. If you wish to obtain more comprehensive information about L'Oréal, please refer to the public documents registered in France with the Autorité des Marchés Financiers (which are also available in English on our Internet site: www.loreal-finance.com). This document may contain some forward-looking statements. Although the Company considers that these statements are based on reasonable hypotheses at the date of publication of this release, they are by their nature subject to risks and uncertainties which could cause actual results to differ materially from those indicated or projected in these statements."

